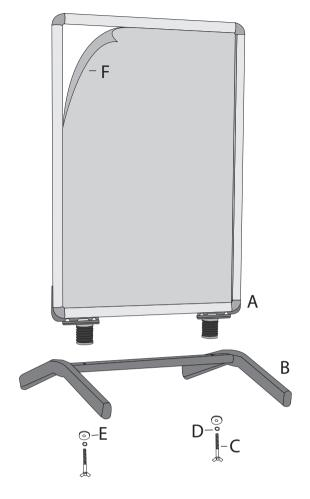
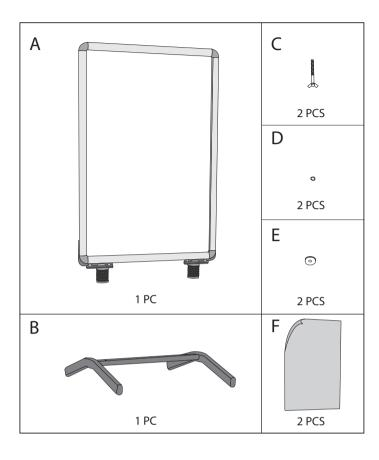

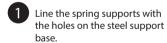
ASSEMBLY INSTRUCTIONS

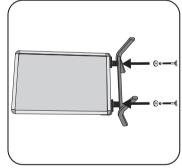
COMPONENTS:







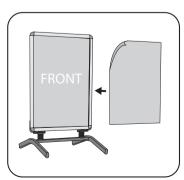




Resting the poster frame and steel base on the ground, use the included fixings to attach the poster frame to the steel support feet.



Open the poster frame and remove the protective graphic cover.



Place the graphic in the frame, followed by the protective graphic cover. Snap the profile closed. Repeat on other side for additional graphic.